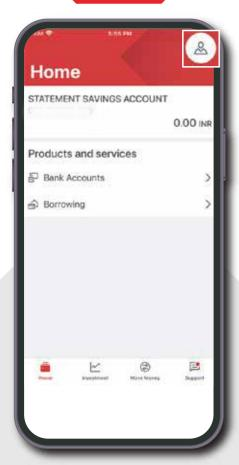


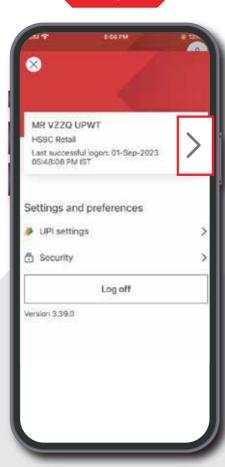
## Steps to update details

Step 1



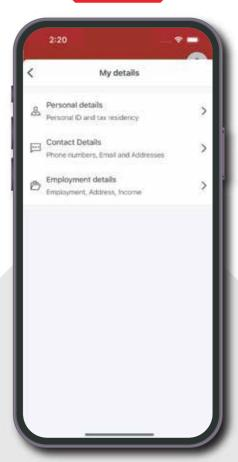
Post login, tap on the **profile icon** on the top right corner of the home screen.

Step 2



Tap on the arrow displayed to continue.

Step 3

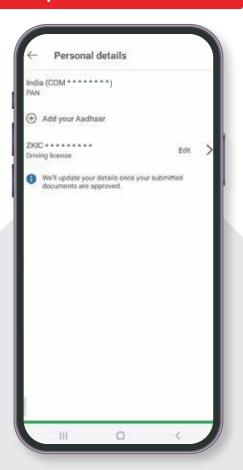


This will take you to 'My details' page which will allow you to update your personal, contact and employment details.

## Steps to update details

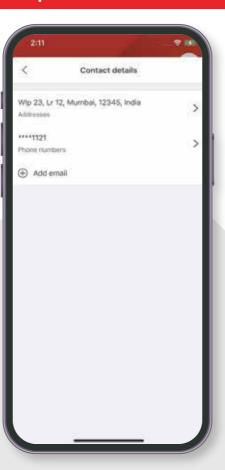
As per the option selected in step number 3, you will be allowed to update relevant details:

## **Step 4a- Personal Details**



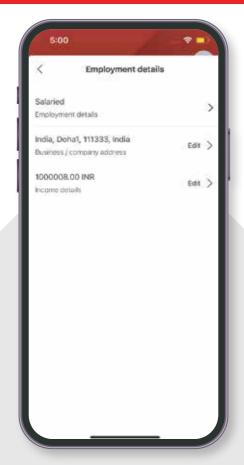
Update your PAN, Aadhaar and other ID details.

**Step 4b- Contact Details** 



Update your address, phone number and email.

## **Step 4c- Employment Details**



Update your company and income details.